



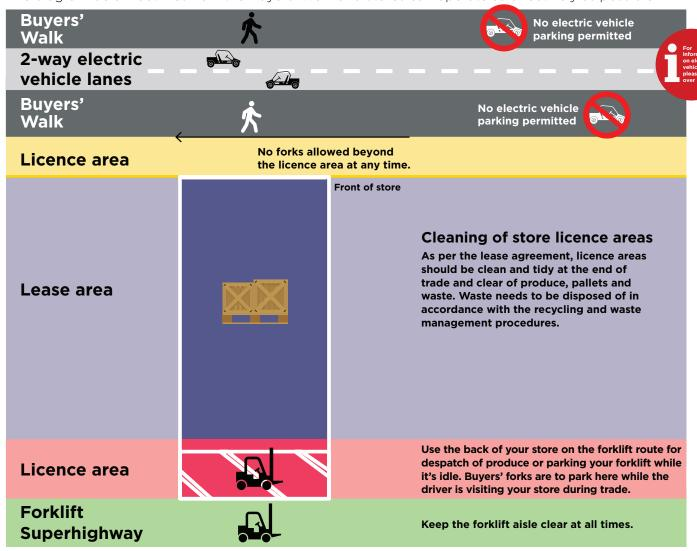


Fact Sheet

Trading store operation at the Market

Store Operation

The diagram below outlines how the Buyers' Walk and stores can operate as effectively as possible:



Delivering produce

- Make sure you ask for the retailer's parking bay number as part of the transaction, so you can deliver produce to the correct location.
- Produce can only be delivered to the 'loading zone' next to the parking bay - not the space for the vehicle.
- Produce can be delivered to the rear of light commercial vehicle parking bays.
- Look at a map, or use the Melbourne Market Navigator app to work out your route before delivering produce to the retailer.



work out your route before you start moving your forklift, by using the printed maps or the Melbourne Market Navigator smartphone app. The app will calculate the most direct forklift

route from your current location. Visit the MMA website for more information.

Be safe, you can't use your smart phone while operating your forklift.

T: 03 9258 6123

www.melbournemarket.com.au








Fact Sheet


Trading store operation at the Market

Buyers' Walk Operation - electric vehicle parking.

Electric vehicles are permitted to park on the edge of the carriageway clear of the pedestrian paths.

Electric vehicles are not to park within pedestrian paths and must keep clear at all times. Vehicles must not park in the centre of the Buyers' Walk.





T: 03 9258 6123

www.melbournemarket.com.au